# Sustainable Sample Box 100% Waterproof Marmoleum Click Cinch Loc Seal





Free Shipping for 250 + SF





# 1. Try Samples for 10 Days

Hi, I'm Derek, your Eco Advisor here at Green Building Supply.

We believe samples are a key part of your decision making process, so we are pleased to offer you a larger selection than ever before.

You've got 10 days from the day you receive them to try out the samples in your home and find your favorites.

#### **Try Our Room Visualizer - it's magic**

People love using our new room visualizer to see how the flooring will look in your room. Check it out - it's easy to do from any iPhone or Android device.



If you have any questions, please don't hesitate to contact me. Email me at derek@greenbuildingsupply.com
Call or Text, my direct line, at 641-323-8990.

Percle

Sincerely,



# Visualize Your Room

# Scan this Code







1. Point your camera at the QR code.



2. Tap the notification once the QR code is scanned.



3. Tap "Take a picture"



4. Tap "Take Photo" or select "Photo Library"



**5.** Take a photo of your room. Wait for it to load.



**6. Tap to "Change Products"** 



# 2. Order Your Floor



We would like to give you an additional \$25 off your purchase of 250 square feet or more of flooring.

# Your Coupon Code is Your Order Number

Find your order number on your packing slip or in your email. You will use the order number as your coupon code.

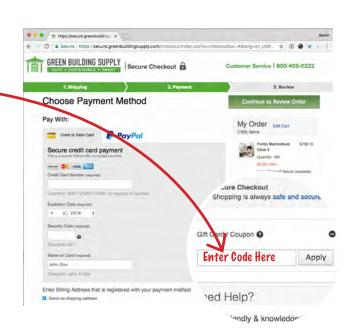
#### **Order Online**

Enter the order number as your coupon code on the payment page of checkout.

#### **Order by Phone**

Call an Eco Advisor and give them your coupon code over the phone.





# 3. Return the Samples

Please box up all the flooring samples. You may keep the literature.

#### 1. Tape the box closed

with the provided strip of kraft brown shipping tape. Run the shiny side under the sink for a moment and then apply it to the box.

- 2. Apply the pre-paid shipping label ON TOP of the existing label so that the old label is completely covered up.
- **3. Drop it off** at your local shipping location so somebody else can enjoy it. Please return box to the original shipping carrier.



# Thank You!


#### KID PROOF. PET PROOF. WATER PROOF.

Creating beautiful, custom floors for your home is easy and fun with Marmoleum Cinch Loc Seal. This naturally healthy, waterproof flooring is made primarily from renewable resources, including linseed oil, wood flour, and pine rosins. These natural ingredients provide Marmoleum with inherent anti-static properties that repel dust and dirt, making it easy to clean, reducing exposure to allergens, and contributing to better indoor air quality.

The flooring "clicks" together for an easy, glue-free installation. These features make Marmoleum Cinch Loc Seal an ideal floor covering for people with asthma and allergies. It also features antimicrobial properties that halt the breeding of harmful micro-organisms, including MRSA and C-difficile.

Not only does Marmoleum Cinch Loc Seal help create a healthy environment, it also creates a beautiful indoor environment. Available in a wide palette of colors that range from classic neutrals to vibrant brights and wood-looks that easily mix and match, allowing your imagination to soar with design possibilities. Marmoleum Cinch Loc Seal provides beauty, durability, warmth and comfort underfoot, and is ideal for kitchens, living rooms, hallways, bathrooms, bedrooms, and offices.







# Our Bestselling Floor is now 100% Waterproof

Forbo has developed a 100% waterproof core that exceeds waterproof standards without the use of PVC. This means you don't have to worry if you spill water or leave a wet towel on the floor for up to 24-hours. It does not mean you can install it at the bottom of your pool, or expect it to hold up during a flood - only porcelain tile can do that - but for typical spills you clean up after, it should be fine.

New Topshield Pro Finish is 2-3 times tougher and has better stain and abrasion resistance. It is easier to clean and resistant to bacerial like MRSA.





#### **Real Comfort** Warm, comfortable and quiet

underfoot.



#### Floating Click Installation No Nails or Glue



#### **OK for Radiant Heat**

Suitable for use over radiant heat.



#### 25-Year Warranty

for Residential, 10-Year for Commercial



#### **Indoor Air Quality**

Carb 2 Compliant and Meets E1 Standard



#### **Dimensionally Stable**

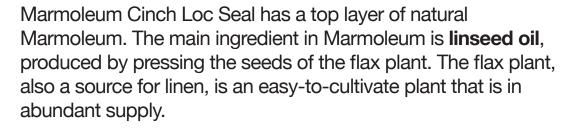
Won't expand or contract with humidity



# **Natural Marmoleum**









**Pine rosins** are mixed with the linseed oil to produce a flexible binder. The pine trees from which the rosins are extracted exist in abundance throughout the world.



**Wood flour** is obtained through controlled forestry, including the planting of special forests. No tropical hardwoods are ever used.



When it comes to this floors beautiful colors, only **ecologically friendly pigments** are used.



The backing for Marmoleum is made from spun yarn of strong **jute** fiber which is plentiful and highly renewable. The core is made from pressed **wood** fibers and has a **cork** backing.



# Why Marmoleum Cinch Loc Seal?

#### 1. Easy to Install

Marmoleum Cinch Loc Seal panels and squares are easy to install. With a simple tongue & groove mechanism, the panels simply "click" into place. And no glue is required, so the floor can be walked on immediately after installation.

#### 2. Easy to Clean

Thanks to Marmoleum's natural ingredients, Marmoleum Cinch Loc Seal is anti-static, so dust won't cling to it. Keeping your floor clean and dust free is easily achieved by dust mopping and damp mopping.

#### 3. Healthy & Hygienic

Because it is so easy to clean, Marmoleum Cinch Loc Seal makes life easier for people with asthma, allergies, and other respiratory disorders.



Marmoleum's ability to inhibit the growth of bacteria stems from the natural raw materials that go into its production, namely linseed oil. An inherent property of the product, the anti- bacterial qualities of Marmoleum won't diminish over time, giving peace of mind and constant protection from the moment it is installed.



#### 4. Beautiful

Available in a wide variety of colors of panels and squares, Marmoleum Cinch Loc Seal allows you to create an environment unique to your home and lifestyle.

#### 5. Warm & Comfortable

Because Marmoleum Cinch Loc Seal is a natural product, like wood, it makes your home comfortable and warm. It reaches room temperature quickly and is suitable to install over hydronic radiant heat systems. It features a cork backing for quiet and comfort underfoot.

#### 6. Waterproof

Marmoleum Cinch Loc Seal features a waterproof core to handle life's daily messes.






## **Black Glacier**

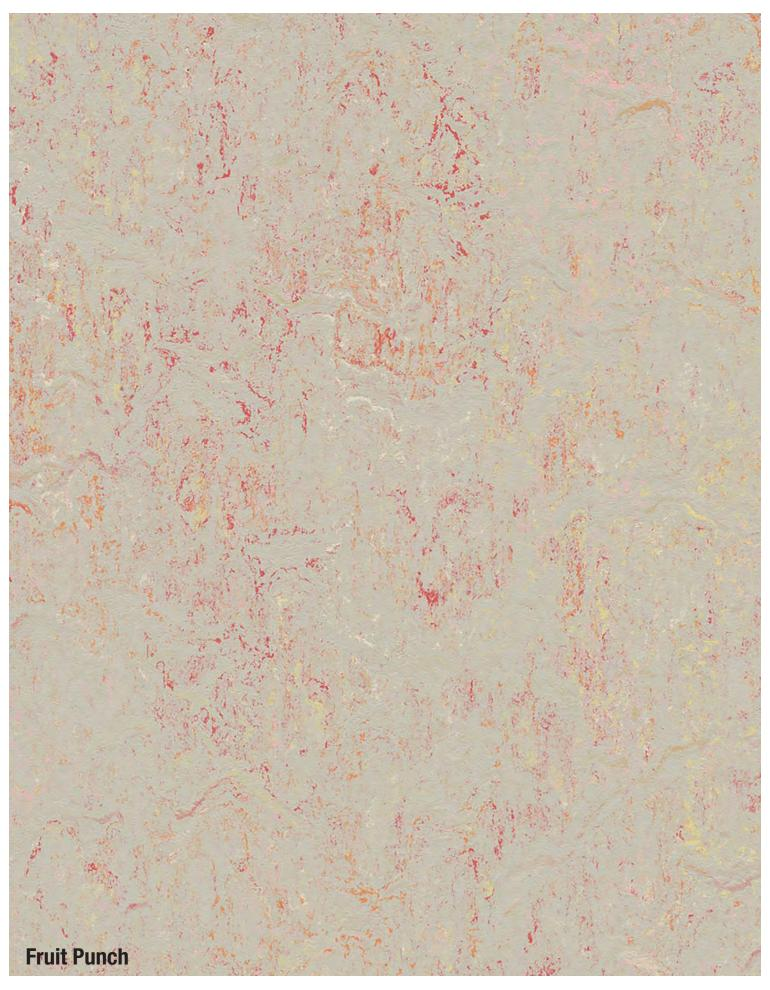




#### **Panels Cork Tree**








# Panels Fruit Punch






# **Oyster Mountain**



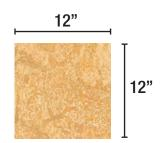



# **Asian Tiger**



# **Square** 6.78 sf/box

### Panel 20.34 sf/box





We recommend Squares if you are installing a pattern, otherwise Panels are faster to install and more cost effective.









1 Caribbean

6 Seashell

11 Edelweiss

16 Leaf









2 Agate

7 Serene Grey

12 Concrete

17 Lemon Zest









3 Granada

8 Eternity

13 Fruit Punch

18 Honeysuckle









4 Oyster Mountain

9 Volcanic Ash


14 Weathered Sand

19 Bleeckerstreet










5 Dark Bistre

10 Black

# **Colors and Sizes**









#### **Love this product**

We installed Marmoleum Click 9 years ago for an addition that is my husband's office and have loved it. It still looks like new and is so easy to maintain with our foot traffic and that of our dog & cat. The rest of our 1947 house is maple hardwood, so rather than trying to match, we chose a grey marmoleum for contrast and it is perfect. Area rug looks nice on it. It was installed by our contractor's team and they were pleased with the ease of installation.

#### **Carol R**


P.S. Our puppy Remi likes the Marmoleum too.



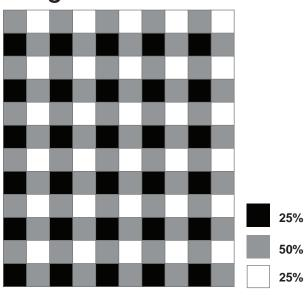
# **PATTERNS**

Patterns are a great way to make your room feel unique. Keep in mind that rows can be installed with their joints squared up, or offset, but you cannot rotate a board. For this reason it is easiest to use Squares for patterned floors. Don't forget to increase your waste calculation to 15-25% as it will be much harder to re-use cut pieces.

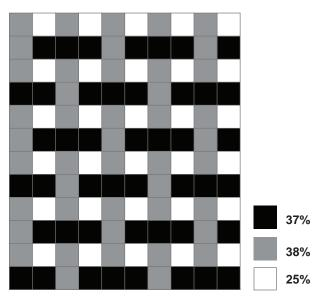
#### Chevron




#### Gingham Check



#### Basketweave



#### **Running Board**







# Squares

## **Eldeweiss + Black**









# Serene Gray, Volcanic Ash, Seashell







### **Leaf + Blue Heaven**









# **Aqua + Lemon Zest + Volcanic Ash**









# Squares


## Caribbean + Blue



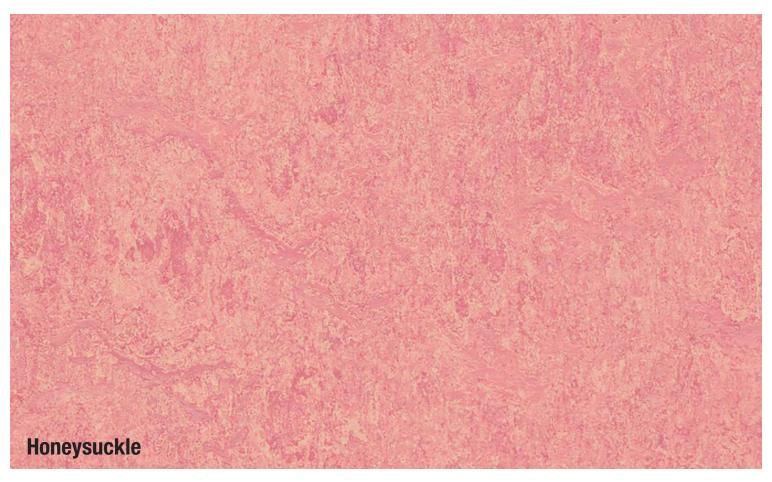




## Seashell + Black







# **Aqua + Honeysuckle**



#### **Accessories**



#### Moisture Block

Item # 5636

100 SF Roll

**Specs** 

\$16.95

**Price** 

Waterproof Underlayment. NECESSARY if you are installing your floor on top of a concrete subfloor. OPTIONAL if you are installing your flooring over a conditioned space like a second floor.



#### QuietWalk Plus

Item #103937

100 SF Roll

\$52.95

OPTIONAL underlayment with built-in sound and vapor barrier and no anti-microbials and zero VOC's.



#### **Knocking Block**

Item # 9853

\$34.00

Easily the most under-rated tool you can own. It's easy to hold and use, and won't damage the edges of your floor.



#### Marmoleum Cleaner

Item # 8182

Quart

\$16.39

pH Neutral cleaner made specifically for Marmoleum.

Gallon

\$51.51



#### Bona Pro Floor Care Kit

Item # 40417

\$49.99

We have tested many floor mops and this one takes the cake! Professional heavy-duty pole is adjustable and allows for smooth rotation and movement. Includes 18" Microfiber and Floor Cleaning Solution.

#### **Easy Installation**

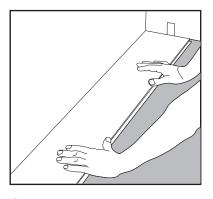


#### Watch the **Installation Video**


GreenBuildingSupply.com/install-cinch-video.



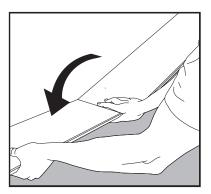
Use your phone to snap a photo to automatically get directed to the video.



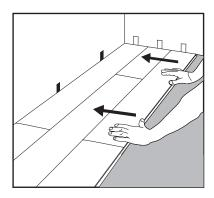
**STEP 1:** Begin installation from left to right. Insert spacers at ends and edges to maintain a gap of 3/8"



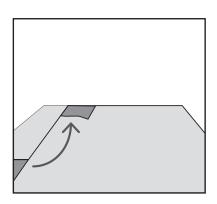
STEP 4: Place short end of plank at an angle to the first board. Lower down and lock into place.



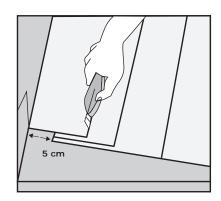
STEP 2: Lock short end of plank by inserting tongue into groove at an angle and drop in place. Complete the first row.



STEP 5: Continue with installation until you reach the opposite wall.



STEP 3: Cut the final plank with wood saw and use the leftover plank to start the second row.



STEP 6: Cut the last row to the correct size while maintaining a gap of 3/8". Use a small pry bar to get a tight fit.



# **Why Waterproof Marmoleum?**

Get a 100% waterproof, kidproof, petproof floor without any of the toxic chemicals found in luxury vinyl tile.

	Marmoleum Seal	Luxury Vinyl Tile
100% Waterproof, kidproof and petproof		
Superior wear resistance for commercial & high-traffic use	<b>√</b>	
Fast and easy to install without acclimation		
Installs in large rooms without transition strips	<b>√</b>	
25-Year warranty		?
Zero PVC and phthalates	<b>√</b>	×
Zero VOC's and carcinogens		×
Zero formaldehyde and isocyanates	<b>√</b>	×
Zero antimicrobials and flame retardants		×
Carbon neutral footprint	<b>✓</b>	×
Natural walking comfort		×
Natural thermal insulation	<b>✓</b>	×
Natural sound reduction		×
GreenGuard Gold certified	<b>√</b>	?
Complies with highest standards: Blue Angel, A+ French cert, EPD		×
Recommended for people with Chemical Sensitivities		×